Temporal graph analysis of the far-right social network Gab

Naomi Arnold, Ben Steer, Imane Hafnaoui, Hugo Parada, Raul Mondragón, Félix Cuadrado, Richard Clegg





What is Gab?

"A social network that champions free speech, individual liberty and the free flow of information online." gab.ai front page

What is Gab?

"A social network that champions free speech, individual liberty and the free flow of information online." — gab.ai front page Gab Is the Alt-R Moving to



Gab, the social media platform favored by the alleged Pittsburgh shooter, explained Vox

Technology

Pittsburgh shooting: Gab drops offline

Pittsburgh shooting: Gab drops offline

Fittsburgh shooting: Gab drops offline

Pittsburgh shooting: Gab drops offline

Fittsburgh shooting: Gab drops offline

What is already known about Gab?

What is Gab? A Bastion of Free Speech or an Alt-Right Echo Chamber?

Savvas Zannettou*, Barry Bradlyn#, Emiliano De Cristofaro†, Haewoon Kwak+, Michael Sirivianos*, Gianluca Stringhini†, Jeremy Blackbur



High hate speech concentration, popular among alt-right celebs

From "Welcome New Gabbers" to the Pittsburgh Synagogue Shooting: The Evolution of Gab

Reid McIlroy-Young, Ashton Anderson

Evolution of hateful language in post content



Elites and foreign actors among the alt-right: The Gab social media platform by Yuchen Zhou, Mark Dredze, David A. Broniatowski, and William D. Adler

Hierarchical structure of follower/repost distribution

Our work: studying Gab interactions over time



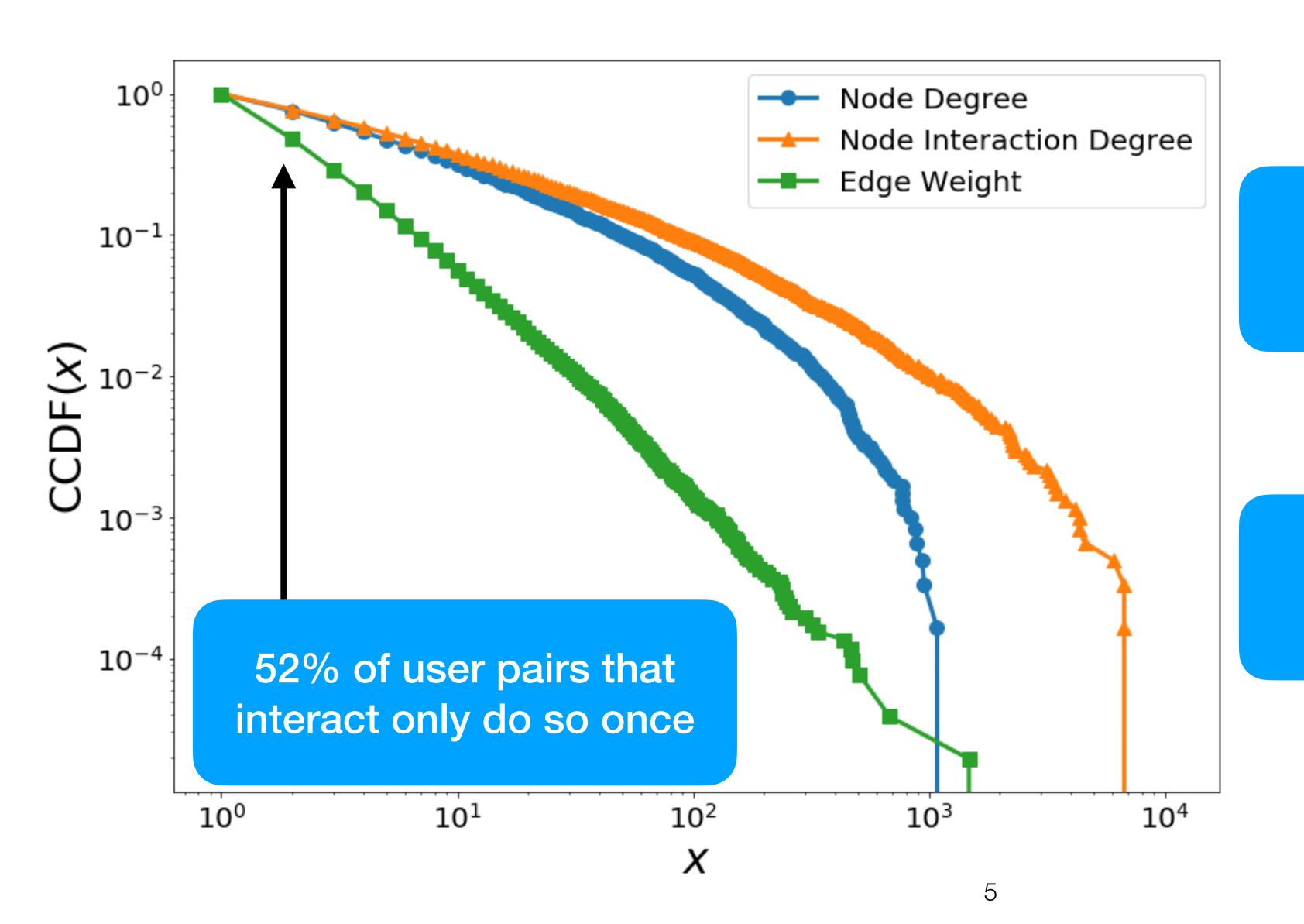


Dataset

- All posts between Aug 2016 and May 2018
- "Interactions" = post replies, same level as posts

Property	Quantity
Number of users	169,745
% of users that never reply	48.5 %
Number of posts	19,091,476
% as original posts	62.5 %
% as replies	37.5 %
% as self-replies	1.53 %

Interaction distributions



Interaction degree a different concept to degree

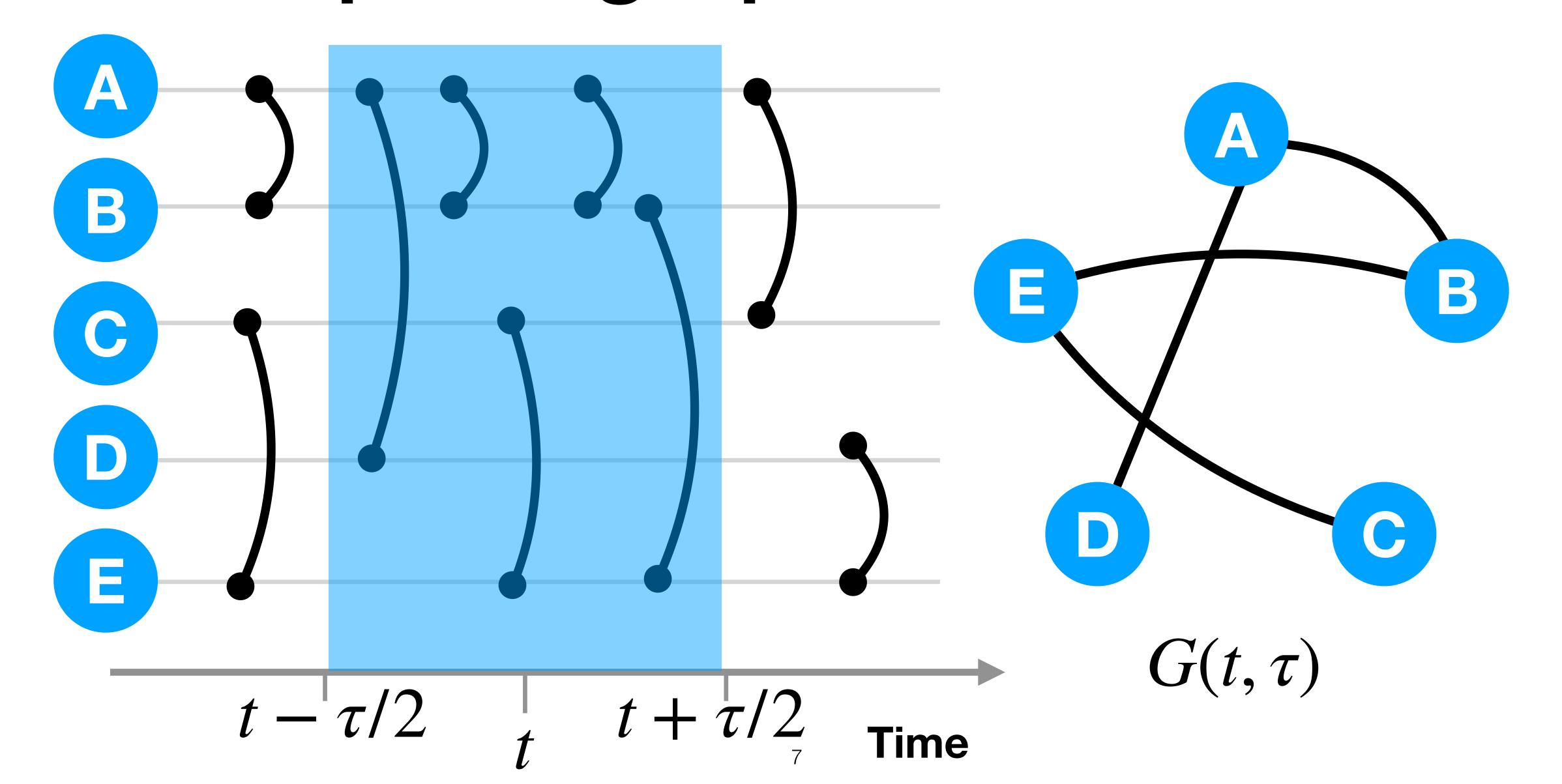
Edge weights are heavy tailed

Our research questions

- 1. **Growth.** To what extent is Gab growing in its userbase and interactions, and what drives growth on the site?
- 2. **Cohesion**. Can Gab be considered a single community or disparate groups?
- 3. **Influence.** Is Gab consistently dominated by the same users or do these change over time?
 - Investigate using temporal interaction graphs



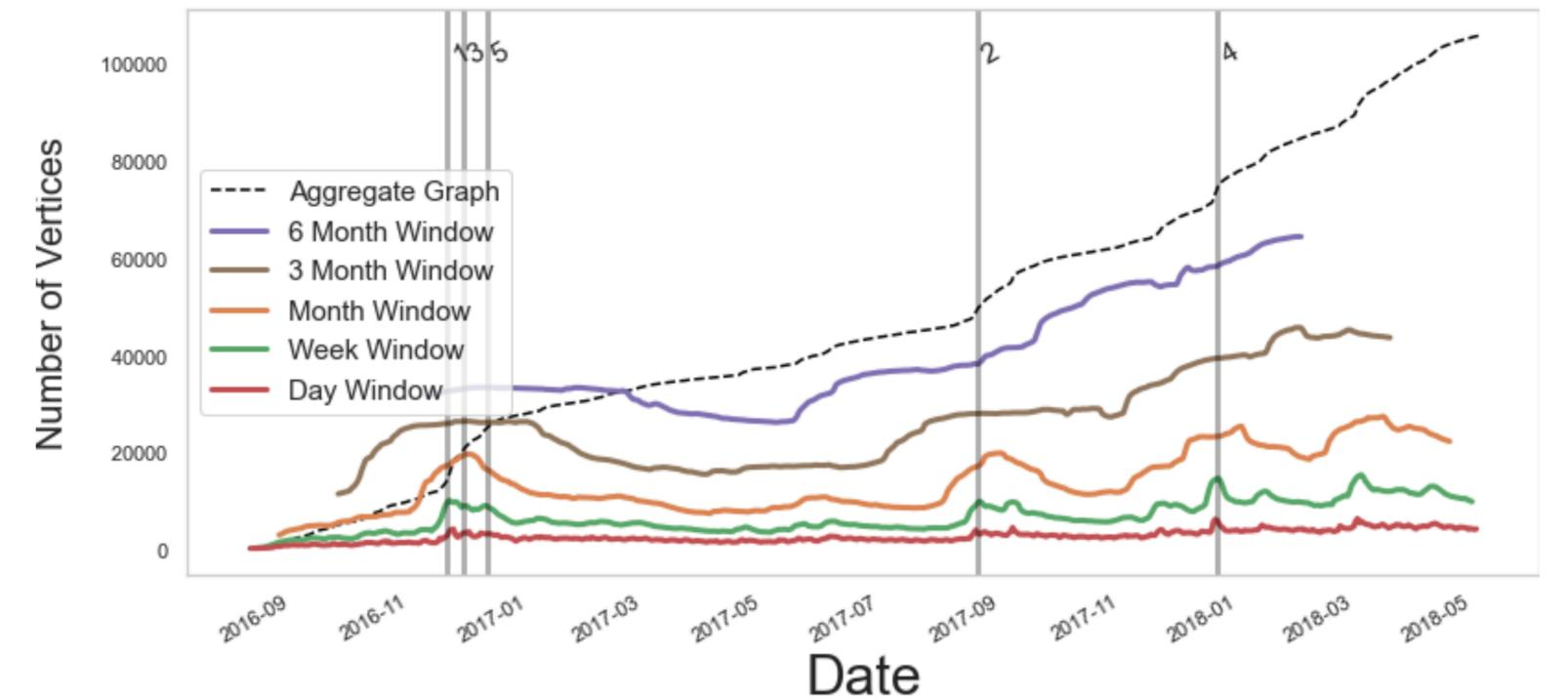
Temporal graph construction



1. Growth. To what extent is Gab growing in its userbase and interactions, and what drives growth on the site?

Number of users

Peak 1, 3, 5: Trump Election Peak 2: Charlottesville Rally Peak 4: Twitter deplatforming

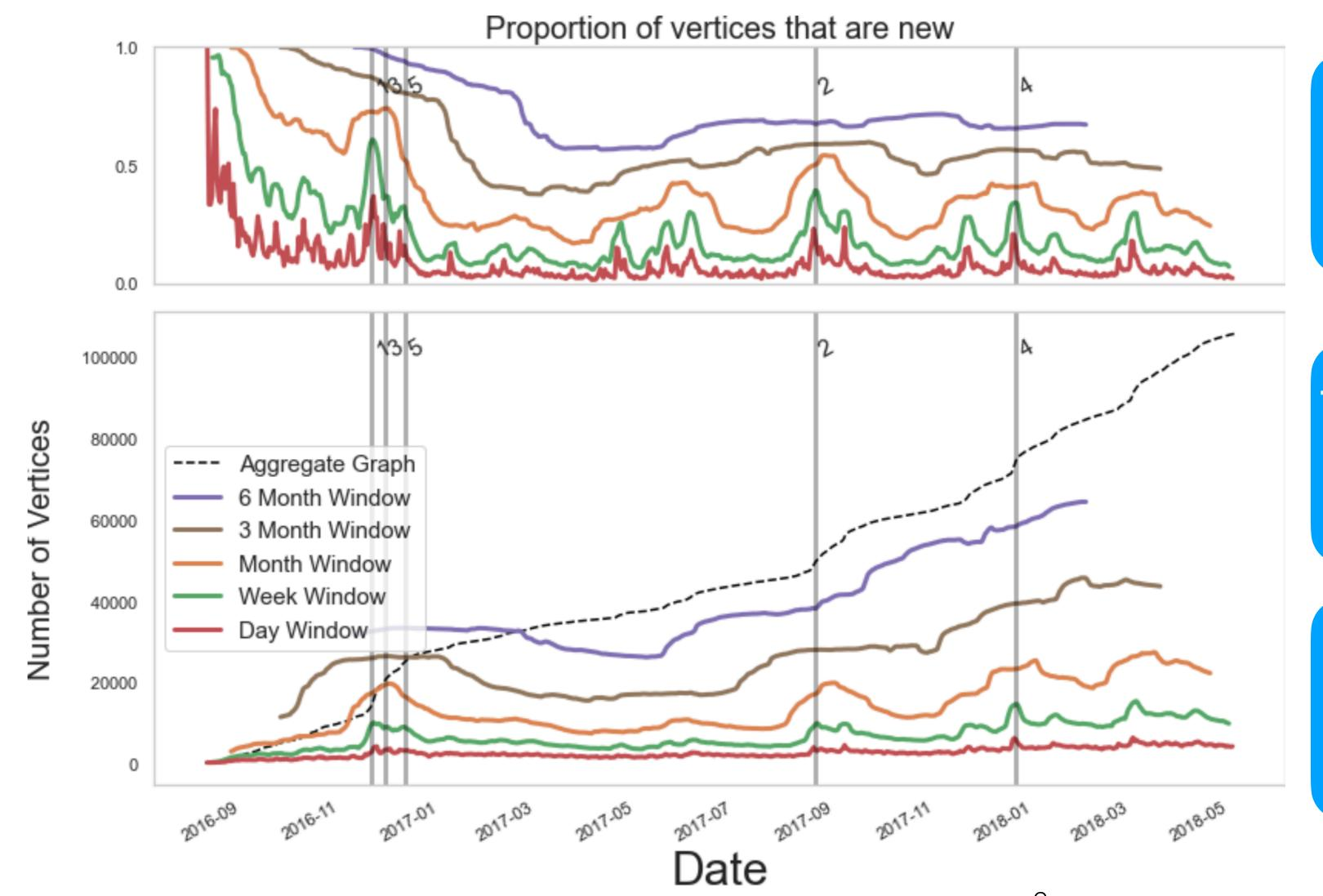


19% of monthly users active on any given day (compared to 44% for Twitter)

Some events lead to a sustained increase in number of users

9

Number of users



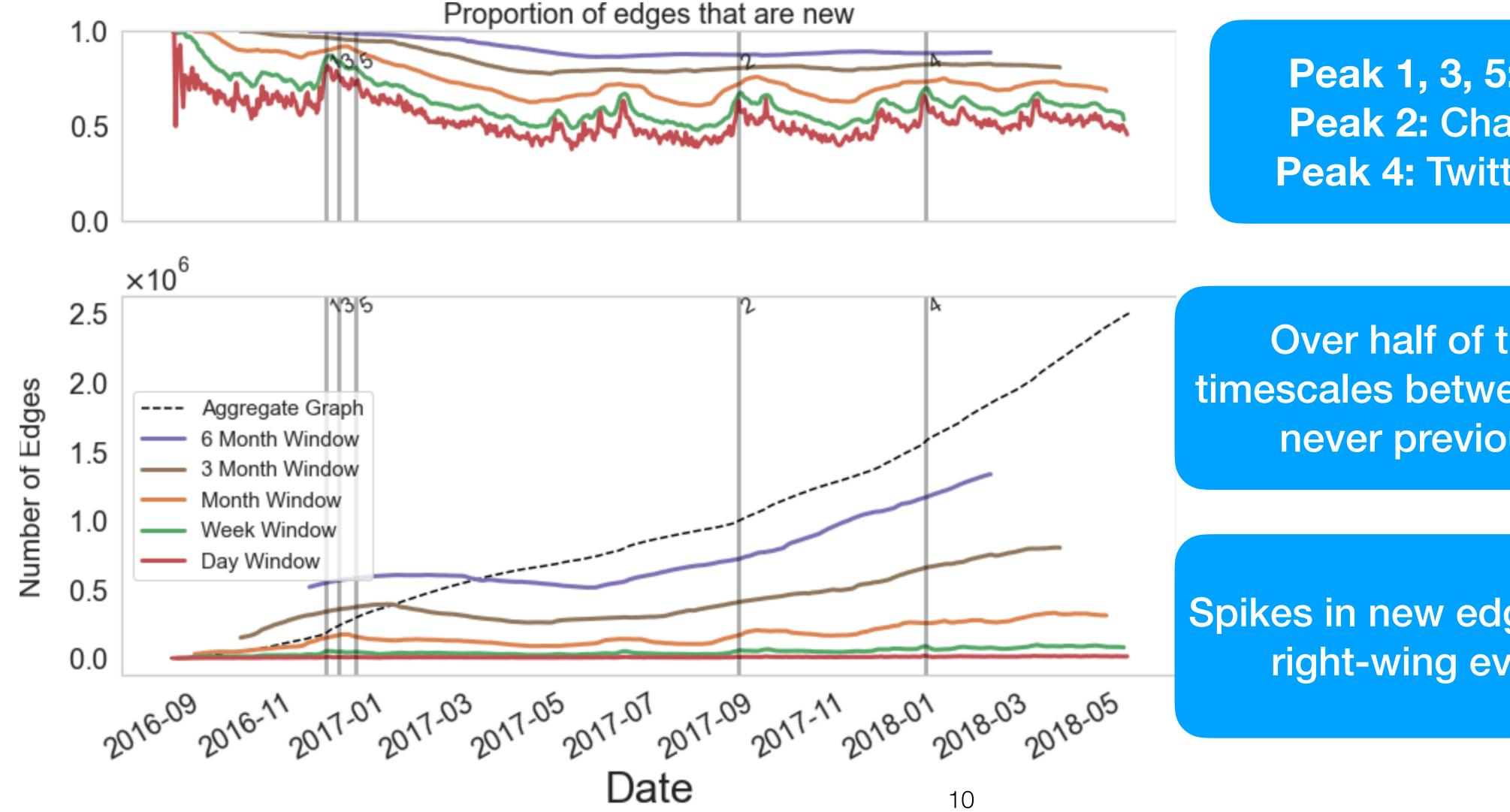
Peak 1, 3, 5: Trump Election Peak 2: Charlottesville Rally Peak 4: Twitter deplatforming

19% of monthly users active on any given day (compared to 44% for Twitter)

Some events lead to a sustained increase in number of users

9

Number of edges



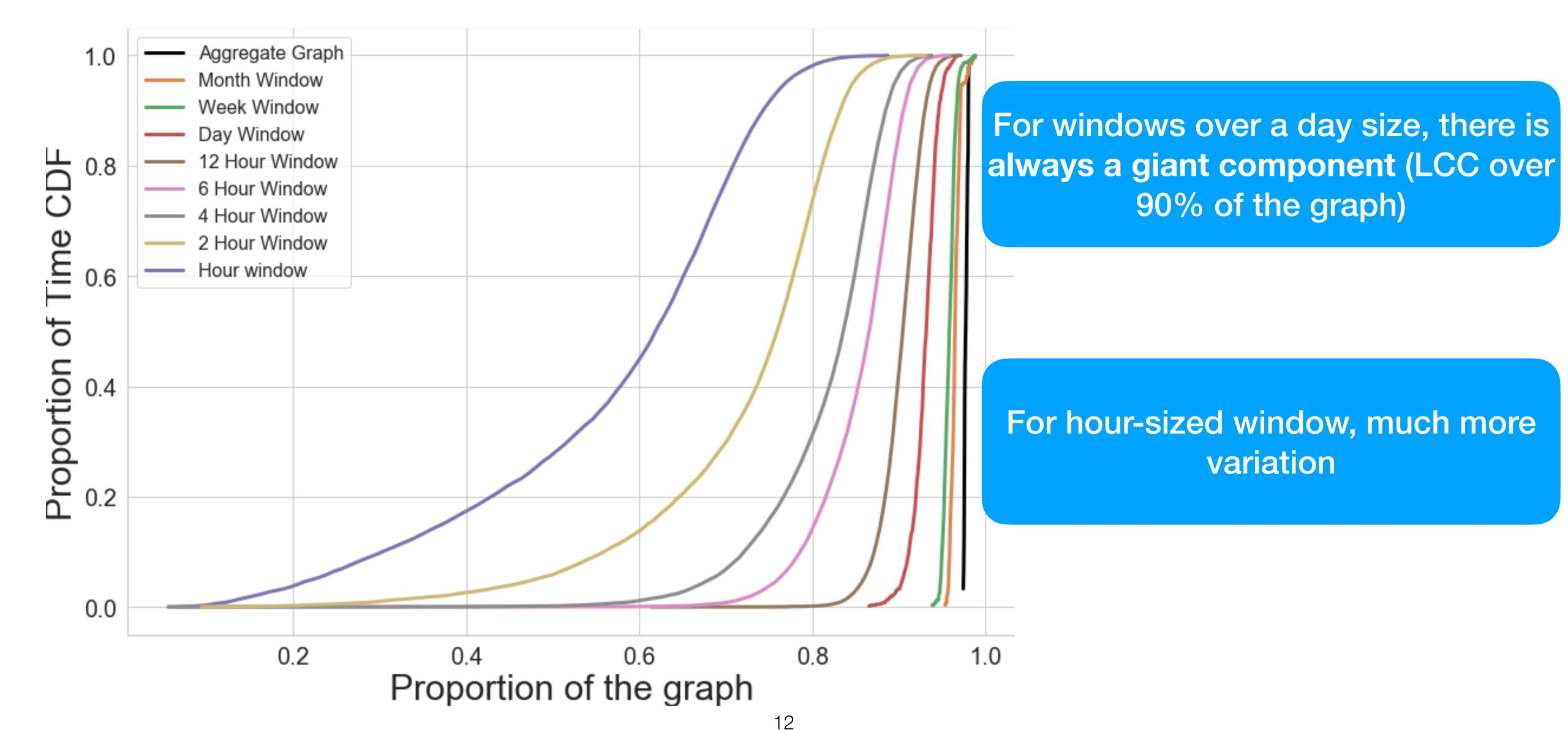
Peak 1, 3, 5: Trump Election Peak 2: Charlottesville Rally Peak 4: Twitter deplatforming

Over half of the edges on all timescales between users who have never previously interacted

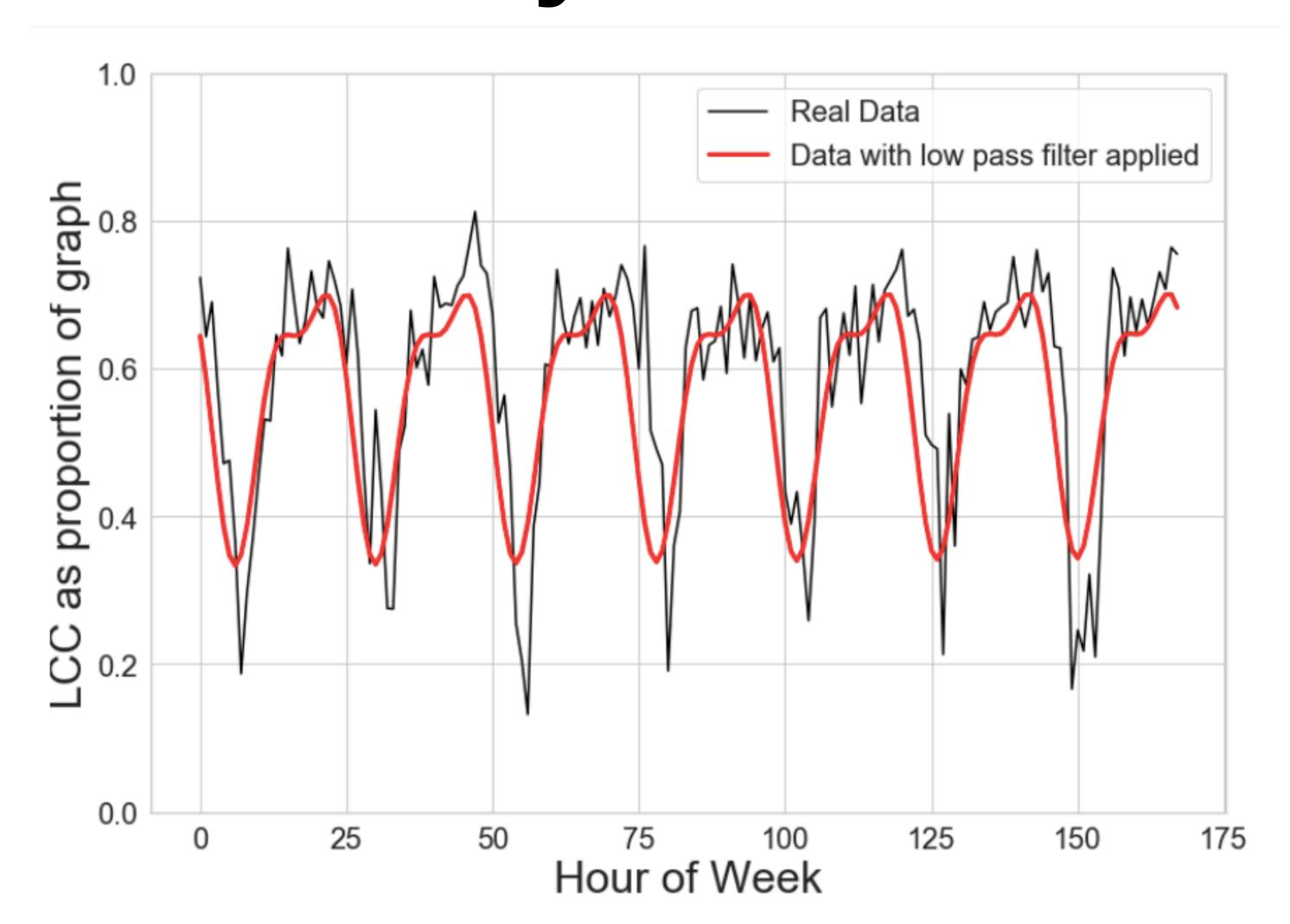
Spikes in new edges associated with right-wing events of interest

2. Cohesion. Can Gab be considered a single community or disparate groups?

Relative size of largest connected component



Hourly behaviour of the LCC

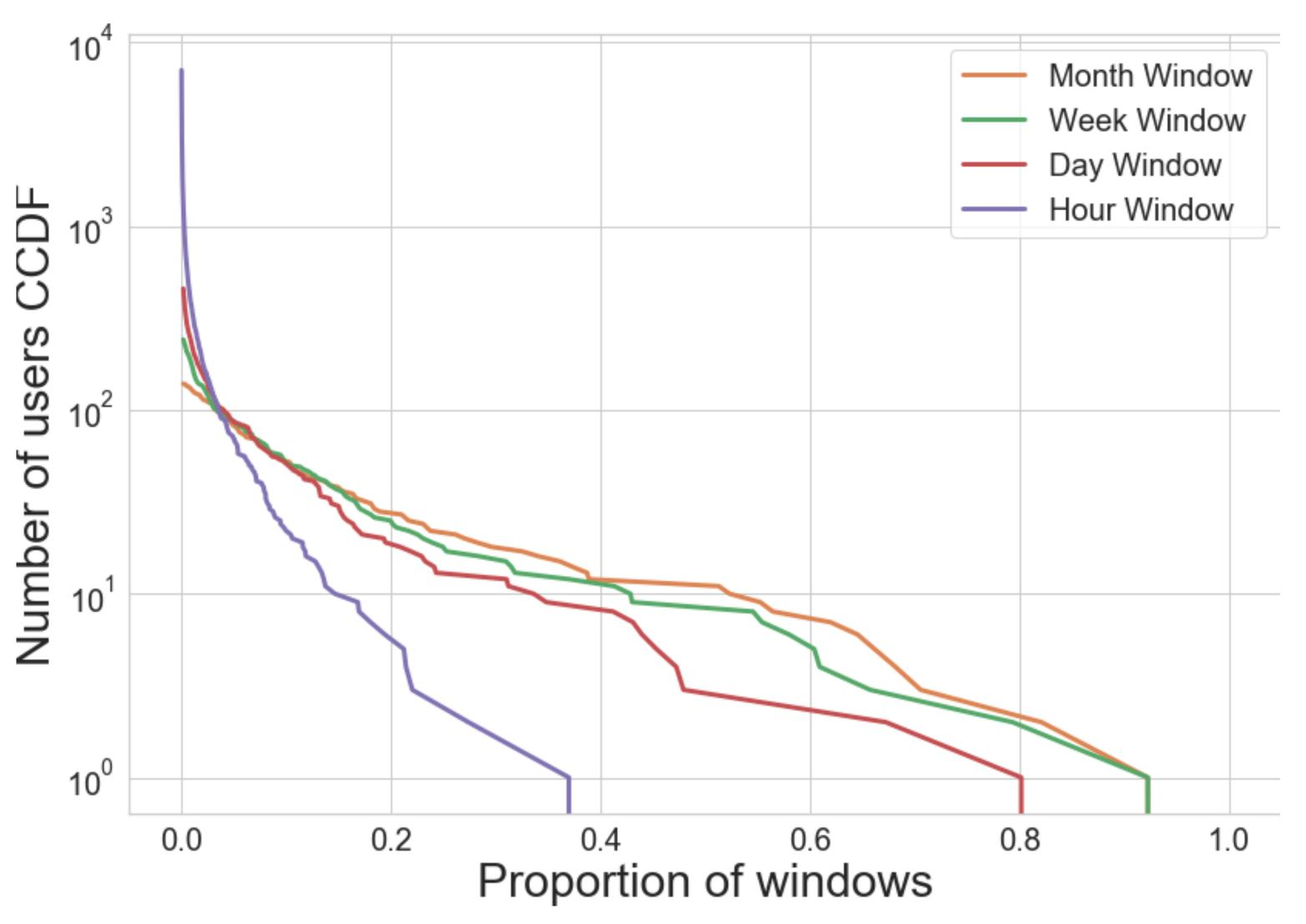


Forming and shattering of the largest component not before observed in online social networks

Two peaks with around 6hr gap, corresponding with EU and US userbase

3. Influence. Is Gab consistently dominated by the same users or do these change over time?

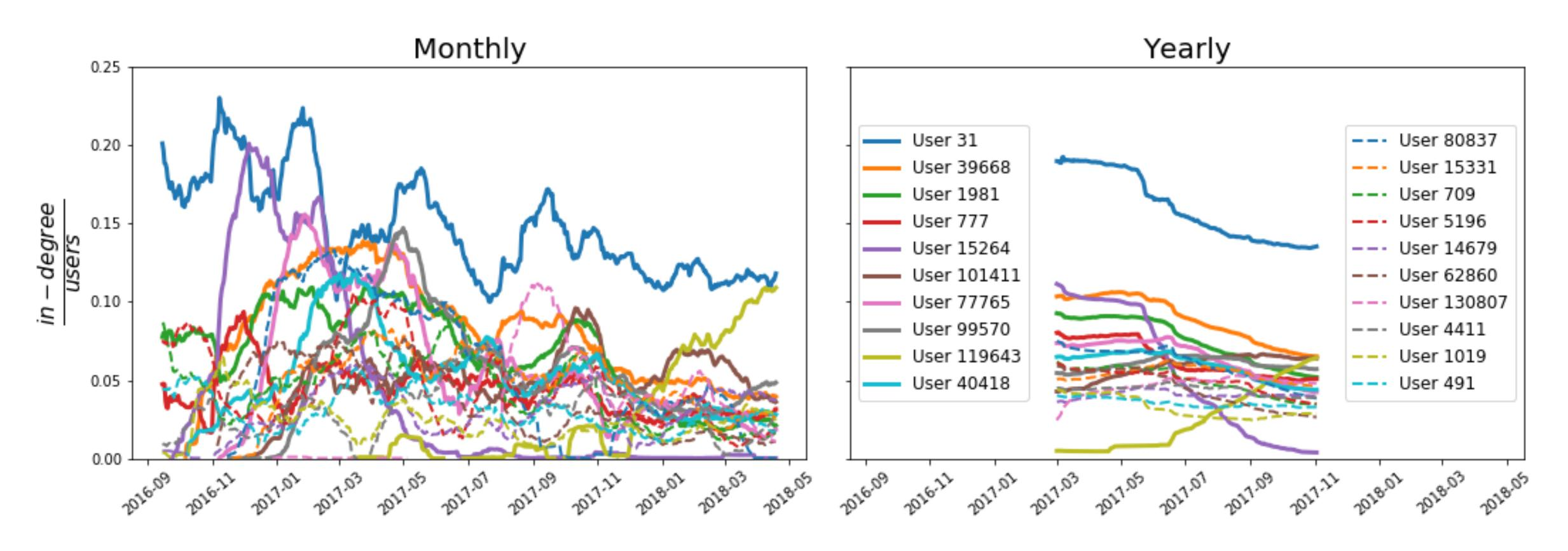
How long do users spend in the top ranks?



Ranking is by in-degree in terms of interactions with distinct users

Most users who enter the top 20 do so very fleetingly (800 who enter the daily top 20 once and never again)

Trajectories of all time top 20 users



Some users hold huge share of attention on Gab (> 20% of users)

More stable trend across year windows with users rarely overtaking each other

Takeaways


- Gab active userbase is **event-driven**, with some events leading to sustained rises.
- Characterised by interaction between strangers rather than maintaining of friendships
- Small core of users who are dominant a large proportion of the time, with much larger pool of users who gain influence fleetingly.
- All insights obtained by studying the graph at different timescales

Thanks for listening! What are your questions?

Moving with the Times: Investigating the Alt-Right Network Gab with Temporal Interaction Graphs

Naomi A. Arnold,1* Benjamin A. Steer,1 Imane Hafnaoui,1 Hugo A. Parada G.,2 Raul J. Mondragón,1 Felix Cuadrado2 and Richard G. Clegg1

School of Electronic Engineering and Computer Science, Queen Mary University of London Universidad Politécnica de Madrid CSCW Paper https://dl.acm.org/doi/abs/ 10.1145/3479591



Link to Raphtory:

https://
raphtory.readthedocs.io/en/
master/